# TRANSPORT



# ENGINEERED CANTILEVER GATES

TransPort is a *revolutionary cantilever gate system* made up of three components; *frame, façade and hardware.* Because of its unique design, TransPort gates can be easily installed without the use of equipment or excess labor.





RIMARYAPPLICATION

- Water Treatment & Storage
- Municipal Facilities
- Government Facilities
- Airports
- Manufacturing Plants
- Petro & Chemical Facilities
- Power Plants & Substations
- Schools & Universities
- Stadiums & Event Centers

5159 Woodlane Circle Tallahassee, Fl 32303 www.BTFencing.com

TALLAHASSEE

(850) 942-1003

MOBILE/BALDWIN

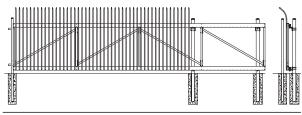
(251) 322-2075





### ENGINEERED CANTILEVER GATES

### 2"sq x.25" wall UPRIGHTS & DIAGONAL BRACES | 5"x 2" FAST-TRAK

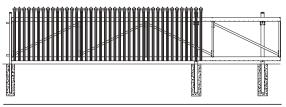


### TRANSPORT II®

1" Ornamental Picket Design | \* Invincible shown Matches: Montage II | Echelon II | Aegis II




.75" Ornamental Arched Picket Design | \* Majestic shown Matches: Aluminum Estate Entry Gates



### TRANSPORT IS®

2.75" Ornamental Pale Design | \* Trident shown Matches: Impasse II



Chain Link Design

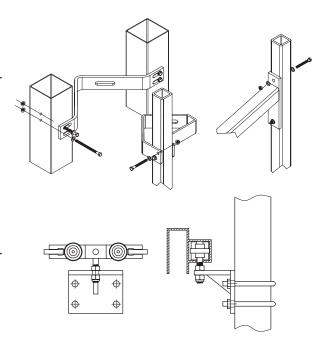
Matches: Chain Link Fence

### **GATE DESIGN**

The component design of Ameristar's TransPort Cantilever gate decreases the risk of damage during transit. The new TransPort design does not require a team of installers or machinery to install the gate frame, the cantilever gate can easily be installed with a standard three man crew in about two hours.

## **HARDWARE**

Unlike other engineered cantilever gates, Transport gates greater than 24' openings come equipped with 4 internal trollies that distribute the weight of the gate as it is opened and closed.



#9796 | REVISED 07/2018

